

Distinctive Characteristics

Guide interlocked with actuator block prevents window locking and maintains correct plunger alignment to assure contact stability.

Employs an over-center actuator mechanism, which diminishes sparking and increases operating life in AC circuits.

High torque bushing construction prevents rotation or separation from frame during installation.

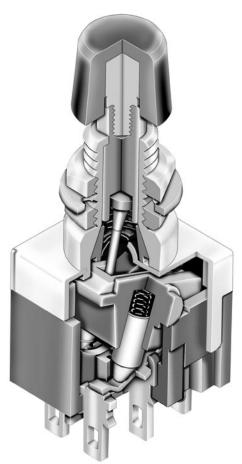
Splashproof option (D3 and B3 bushing codes) features an o-ring within the bushing and one under the face nut to protect from splashed, sprayed, or spilled liquids.

High insulating barriers, formed in the molded diallyl phthalate case, increase isolation of circuits in multipole devices.


Prominent external insulating barriers increase insulation resistance and dielectric strength.

Epoxy sealed terminals prevent entry of solder flux and other contaminants.

Clinching of the frame to the case well above the base and terminals provides 1,500V dielectric strength.



Actual Size





General Specifications

Electrical Capacity (Resistive Load)

Power Level (code W): 6A @ 125V AC & 3A @ 250V AC or 3A @ 30V DC

Logic Level (code G): 0.4VA maximum @ 28V AC/DC maximum (Applicable Range 0.1mA ~ 0.1A @ 20mV ~ 28V)

Logic/Power Level (code A): Combines W & G ratings

Note: Find additional explanation dual rating & operating range in Supplement section.

Other Ratings

Contact Resistance: 10 milliohms maximum for silver; 20 milliohms maximum for gold

1,000 megohms minimum @ 500V DC **Insulation Resistance:**

1,000V AC minimum between contacts for 1 minute minimum; **Dielectric Strength:**

1,500V AC minimum between contacts & case for 1 minute minimum

Mechanical Life: 50,000 operations minimum for splashproof models; 100,000 for all other models **Electrical Life:** 25,000 operations minimum for silver; 50,000 operations minimum for gold

50,000 operations minimum for silver at 3A @ 125V AC

Nominal Operating Force: Momentary Action: 1-pole 9.32N; 2-pole 16.18N; 4-pole 25.54N;

Alternate Action: 1-pole 4.41N; 2-pole 7.06N; 4-pole 11.77N

Contact Timing: Slow make, slow break

Plunger Travel: Screw-on Cap (Mom.) Screw-on Cap (Alt.) Snap-on Cap (Mom. & Alt.)

Pretravel: .028" (0.71mm) .110" (2.80mm) .125" (3.19mm) .043" (1.09mm) .043" (1.10mm) .050" (1.26mm) Overtravel: **Total Travel** .071" (1.80mm) .153" (3.90mm) .175" (4.45mm)

Materials & Finishes

Plunger: Brass w/nickel plating; polyacetal w/B1 bushing Brass with nickel plating **Bushing:**

Frame: Stainless steel Case: Diallyl phthalate resin (UL94V-0)

Movable Contactor: Phosphor bronze with silver or gold plating

Silver alloy (code W); copper with gold plating (code G); or silver alloy with gold plating (code A) **Movable Contacts:**

Silver with silver plating (code W); copper or brass with gold plating (code G); or **Stationary Contacts:**

silver with gold plating (code A)

Terminals: Copper or brass with silver plating; copper or brass with gold plating

Environmental Data

-30°C through +85°C (-22°F through +185°F) **Operating Temp Range:**

> **Humidity:** 90 ~ 95% humidity for 96 hours @ 40°C (104°F)

Vibration: 10 ~ 55Hz with peak-to-peak amplitude of 1.5mm traversing the frequency range

& returning in 1 minute; 3 right angled directions for 2 hours

50G (490m/s²) acceleration (tested in 6 right angled directions, with 5 shocks in each direction) Shock:

Sealing: B3 & D3 bushing options equivalent to IP67

Installation

Mounting Torque: 1.5Nm (13.0 lb•in) for double nut; .7Nm (6.0 lb•in) for single nut

Cap Installation Force: 80.0N (18.0 lbf) maximum downward force on actuator **Soldering Time & Temp:** Wave Soldering (PC version): See Profile A in Supplement section.

Manual Soldering: See Profile A in Supplement section.

Process Seal: These devices are not process sealed. Hand clean locally using alcohol based solution.

Standards & Certifications

Flammability Standards: UL94V-0 case

UL & C-UL Recognized: All models recognized at 6A @ 125V AC or 3A @ 250V AC or 0.4VA max. @ 28V DC max;

UL File No. WOYR2.E44145; add "/U" to end of part number to order UL mark on switch

C-UL File No. WOYR8.E44145; add "/C-UL" to end of part number to order C-UL mark on switch

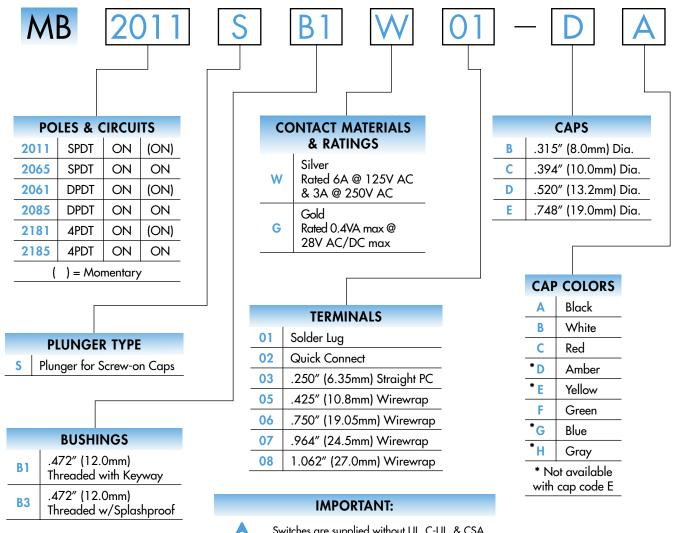
CSA Certified: All models certified at 6A @ 125V AC or 3A @ 250V AC or 0.4VA max. @ 28V max;

CSA File No. 023535-0-000; add "/C" to end of part number to order CSA mark on switch.

.71



TYPICAL SWITCH ORDERING EXAMPLE





Switches are supplied without UL, C-UL, & CSA markings unless specified. Specific models & ratings noted on General Specifications page.

DESCRIPTION FOR TYPICAL ORDERING EXAMPLE

MB2011SB1W01-DA

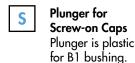




Large Bushing Miniature Pushbuttons Series MB2000

POLES & CIRCUITS						
	Plunger Po () = Mome				Terminals	Throw & Switch Schematics
Pole	Model	Normal Keyway	Down	Normal Keyway	Down	Note: Terminal numbers are not actually on the switch.
SP	MB2011 MB2065	ON ON	(ON) ON	2-3	2-1	SPDT 2 (COM) 3 • 1
DP	MB2061 MB2085	ON ON	(ON) ON	2-3 5-6	2-1 5-4	DPDT 2 (COM) 5 • 1 6 • 4
4P	MB2181 MB2185	ON ON	(ON) ON	2-3 5-6 8-9 11-12	2-1 5-4 8-7 11-10	4PDT 2

PLUNGER TYPE





Plunger is metal for B3 bushing.

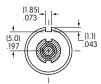


On alternate action models, after transferring circuit, the plunger returns to its original position, and does not latch down.

BUSHINGS

.472" (12.0mm) Diameter Threaded with Keyway

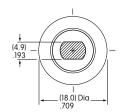
Maximum Panel Thickness with Standard Hardware: .217" (5.5mm)

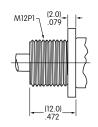




.472" (12.0mm) Diameter **Threaded Splashproof**

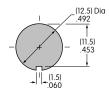
Maximum Panel Thickness with Standard Hardware: .217" (5.5mm)



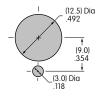


Panel Cutouts

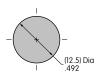
For B1 Bushing with Keyway



For B1 Bushing with Optional **Locking Ring**



For B3 Bushing without Keyway



CONTACT MATERIALS & RATINGS



Silver over Silver

Power Level

6A @ 125V AC & 3A @ 250V AC

G

Gold over Brass or Copper

Logic Level

0.4VA maximum @ 28V AC/DC maximum

Note: Complete explanation of operating range in Supplement section.

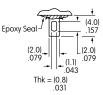


Large Bushing Miniature Pushbuttons Series MB2000

TERMINALS



Solder Lug



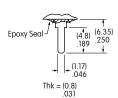
02

.062" (1.57mm) Wide **Quick Connect**



03

.250" (6.35mm) Straight PC



- 0 (4.7) Typ - 0 2 .185 1.8) Dia Typ

Single Pole

Double Pole

Four Pole

05

.425" (10.8mm) Wirewrap or Extended PC

06

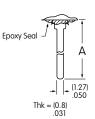
.750" (19.05mm) Wirewrap or Extended PC

07

.964" (24.5mm) Wirewrap or Extended PC

80

1.062" (27.0mm) Wirewrap or Extended PC



If using as extended PC terminal, refer to the above footprints.

Dimension A = terminal lengths as shown beside the terminalcodes at the left.

CAPS & CAP COLORS

B

.315" (8.0mm) Dia. Screw-on Cap



AT079 .394" (10.0mm) Dia. Screw-on Cap



Material:

PBT

Finish:

Glossy

.520" (13.2mm) Dia. Screw-on Cap



.748" (19.0mm) Dia. Screw-on Cap

Material: Polystyrene Finish: Glossy



Material: Polystyrene Finish: Glossy

Colors Available:

ABCEFGH



Colors Available:

Material: Polystyrene Finish: Glossy

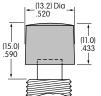


Colors Available: ABCEFGH

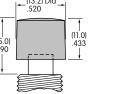


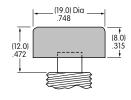
(10.0) Dia .394 (13.28)

ABCDEFGH _(13.2) Dia _ .520



Colors Available: ABCF





Cap Color Codes:





Amber














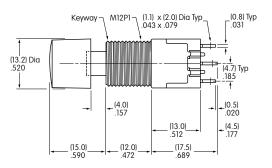
TYPICAL SWITCH DIMENSIONS

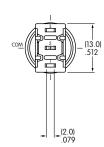
Solder Lug



Single Pole

Double Pole



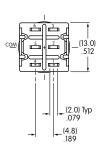


MB2011SB1W01-DA

Solder Lug

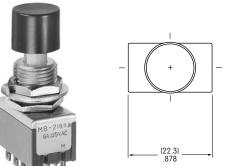


(1.1) x (2.0) Dia Typ .043 x .079 (0.8) Typ .031 Keyway (13.2) Dia .520

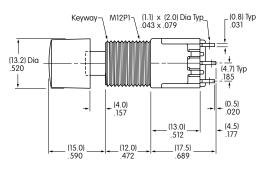


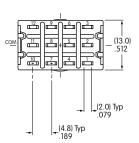
MB2061SB1W01-DA

Solder Lug



Four Pole





MB2181SB1W01-DA

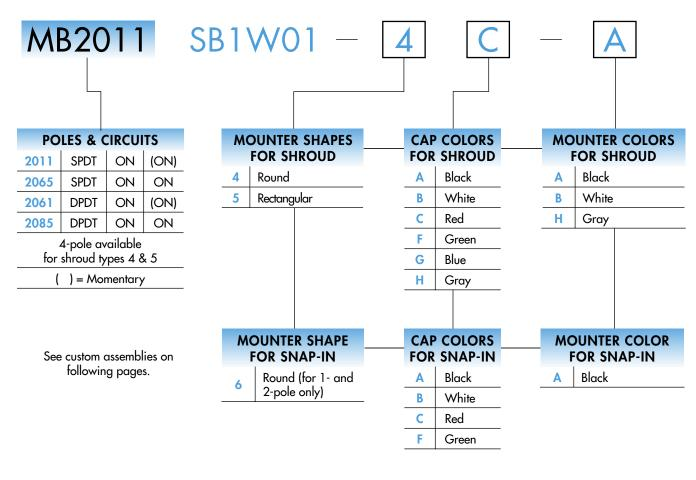
CUSTOM ASSEMBLY ORDERING EXAMPLE

The MB2000 pushbutton series offers flexibility to accommodate a variety of applications. Using a basic large bushing model, different accessories can be assembled onto the switch to achieve the mounting variations shown on the following two pages.

These switches have:

- 12mm diameter threaded bushing with keyway
- Silver contacts
- 6-Amp rating
- Solder lug terminals

Other 12mm bushing options can be used; see details in preceding Large Bushing Ordering tables.





Round Shroud MB2011SB1W01-4C-A



Rectangular Shroud MB2011SB1W01-5C-A



Snap-in Mounter MB2011SB1W01-6C-A



MOUNTER SHAPES FOR SHROUDS



AT455 Round

Material: Polycarbonate

Colors: A B H



AT453 Rectangular

Material: Polycarbonate

Colors: A B H



CAPS & CAP COLORS FOR SHROUDS

AT454 Round **Insert Cap**

Material: Polycarbonate

Colors: A B C F G H



AT452 Rectangular **Insert Cap**

Material: Polycarbonate

Colors: A B C F G H



AT080 Screw Adaptor for Insert Caps

Material: Brass



MOUNTER SHAPE FOR SNAP-IN



AT528 Round

Material: Glass fiber reinforced polyamide

Color: A



CAP & CAP COLORS FOR SNAP-IN MOUNTER

AT412 Screw-on Cap

Material: Polystyrene

Colors: A B C F



Color Codes:













CUSTOM ASSEMBLY WITH ROUND SHROUD



MB2011SB1W01-4C-A

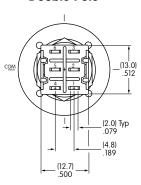
_(18.4) Dia ___ .724 ___ (22.0) Dia .866 , _(24.0) Dia .945

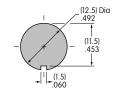
Keyway (0.8) Typ (17.7) Dia .697 (2.0)_

Single Pole

COM (2.0) + (7.9) - 311 →

Double Pole



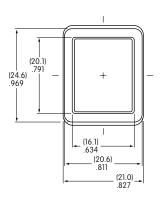


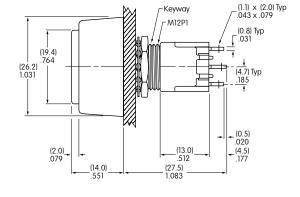
Effective Panel Thickness: .217" (5.5mm) maximum

CUSTOM ASSEMBLY WITH RECTANGULAR SHROUD

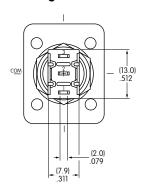


MB2011SB1W01-5C-A

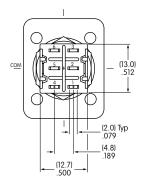


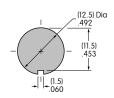


Single Pole



Double Pole





Effective Panel Thickness: .217" (5.5mm) maximum

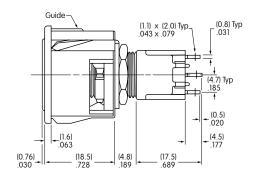


Large Bushing Miniature Pushbuttons Series MB2000

CUSTOM ASSEMBLY WITH SNAP-IN MOUNTER



_(19.0) Dia .748 (25.8) Dia

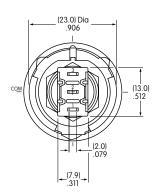


MB2011SB1W01-6C-A

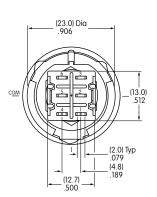
(12.4) .488

Panel Thickness Range: .039" ~ .157" (1.0 ~ 4.0mm)

Single Pole



Double Pole



NKK Switches 03-07